The School District of Osceola County Monthly Financial Report 07/31/2021



The School District of Osceola County		Fund Types								
Governmental Balance Sheet	Account									
For the Fiscal Year through 07/31/2021	Number	General	Debt Service	Capital Projects	School Nutrition	Other Federal	CARES Act	Health Insurance	Casualty Loss	Total
		1XX	2XX	3XX	41X	42X	44X	711	712	
ASSETS										
Cash and Cash Equivalents	1110	48,779,706.91	985,576.41	150,126,515.35	16,749,841.06	4,200,839.37	7,707,999.83	10,387,306.61	0.00	238,937,785.54
Investments	1160	36,033,837.53	25,340,178.53	258,313,929.11	0.00	0.00	0.00	8,570.59	0.00	319,696,515.76
Taxes Receivable	1120	0.00	0.00	0.00	0.00	0.00	0.00	0.00	0.00	0.00
Accounts Receivable	1130	131,597.85	0.00	0.00	0.00	72,083.38	0.00	1,351,678.79	0.00	1,555,360.02
Interest Receivable	1170	0.00	0.00	0.00	0.00	0.00	0.00	0.00	0.00	0.00
Due from Reinsurer	1180	0.00	0.00	0.00	0.00	0.00	0.00	0.00	0.00	0.00
Deposits Receivable	1210	0.00	0.00	0.00	0.00	0.00	0.00	0.00	0.00	0.00
Due from Other Funds	1140	17,997,888.30	0.00	0.00	526.92	0.00	0.00	0.00	0.00	17,998,415.22
Due to Internal Funds	1142	58,340.07	0.00	0.00	0.00	0.00	0.00	0.00	0.00	58,340.07
Due from Other Agencies	1220	1,424,439.84	0.00	5,875,968.21	0.00	924,997.57	5,434,074.94	0.00	0.00	13,659,480.56
Inventory	1150	2,844,163.24	0.00	0.00	668,749.11	0.00	0.00	0.00	0.00	3,512,912.35
Prepaid Items	1230	0.00	0.00	0.00	0.00	0.00	0.00	0.00	2,007,565.79	2,007,565.79
Capital Assets	1300	0.00	0.00	0.00	0.00	0.00	0.00	3,197,729.41	0.00	3,197,729.41
Total Assets		107,269,973.74	26,325,754.94	414,316,412.67	17,419,117.09	5,197,920.32	13,142,074.77	14,945,285.40	2,007,565.79	600,624,104.72
LIABILITIES AND FUND BALANCES										
LIABILITIES										
Salaries and Benefits Payable	2110	0.00	0.00	0.00	14,744.65	26,479.20	11,599.67	0.00	0.00	52,823.52
Payroll Deductions and Withholdings	2170	656,377.45	0.00	0.00	36,921.51	70,866.46	38,500.69	0.00	0.00	802,666.11
Accounts Payable	2120	0.00	0.00	0.00	0.00	0.00	0.00	(99,490.19)	0.00	(99,490.19)
Judgments Payable	2130	0.00	0.00	0.00	0.00	0.00	0.00	0.00	0.00	0.00
Construction Contracts Payable	2140	0.00	0.00	6,773,059.46	0.00	0.00	0.00	0.00	0.00	6,773,059.46
Construction Contracts Payable-Retained	2150	0.00	0.00	0.00	0.00	0.00	0.00	0.00	0.00	0.00
Matured Interest Payable	2190	0.00	0.00	0.00	0.00	0.00	0.00	0.00	0.00	0.00
Due to Fiscal Agent	2240	0.00	0.00	0.00	0.00	0.00	0.00	0.00	0.00	0.00
Sales Tax Payable	2260	2,359.91	0.00	0.00	0.00	0.00	0.00	0.00	0.00	2,359.91
Estimated Liability Self Insurance	2270	0.00	0.00	0.00	0.00	0.00	0.00	5,076,000.00	1,000,029.14	6,076,029.14
Accrued Interest Payable	2210	0.00	0.00	0.00	0.00	0.00	0.00	0.00	0.00	0.00
Deposits Payable	2220	0.00	0.00	0.00	0.00	0.00	0.00	0.00	0.00	0.00
Due to Other Agencies	2230	776,493.09	0.00	0.00	32,578.01	104,472.75	97,474.21	0.00	0.00	1,011,018.06
Due to Other Funds	2160	526.92	0.00	7,206.19	80.00	4,996,101.91	12,994,500.20	0.00	0.00	17,998,415.22
Due to Internal Funds	2162	4,496.47	0.00	0.00	0.00	0.00	0.00	0.00	0.00	4,496.47
Deferred Revenue	2410	44,329.44	0.00	0.00	100,364.04	0.00	0.00	0.00	0.00	144,693.48
Total Liabilities		1,484,583.28	0.00	6,780,265.65	184,688.21	5,197,920.32	13,142,074.77	4,976,509.81	1,000,029.14	32,766,071.18
FUND BALANCES										
Total Fund Balances	2700	105,785,390.46	26,325,754.94	407,536,147.02	17,234,428.88	0.00	0.00	9,968,775.59	1,007,536.65	567,858,033.54
Total Liabilities and Fund Balances		107,269,973.74	26,325,754.94	414,316,412.67	17,419,117.09	5,197,920.32	13,142,074.77	14,945,285.40	2,007,565.79	600,624,104.72

		General Fund				
The School District of Osceola County						
Revenue & Expenditures - Budget And Actual	Account	Budgeted	Amounts	Actual	Percentage of	
For the Fiscal Year through 07/31/2021	Number	Original	Current	Amounts	Current Budget	
REVENUE		_				
Federal Direct	3100	570,000.00	570,000.00	18,839.53	3.31%	
Federal Through State	3200	2,000,000.00	2,000,000.00	0.00	0.00%	
State Sources	3300	385,474,479.00	385,474,479.00	31,549,843.78	8.18%	
Local Sources	3400	167,268,986.45	167,268,986.45	294,548.43	0.18%	
Total Revenues		555,313,465.45	555,313,465.45	31,863,231.74	5.74%	
EXPENDITURES						
Current:						
Instruction	5000	413,314,966.66	413,314,966.66	9,566,761.70	2.31%	
Pupil Personnel Services	6100	29,047,245.84	29,047,245.84	398,211.48	1.37%	
Instructional Media Services	6200	5,158,198.55	5,158,198.55	52,428.01	1.02%	
Instruction and Curriculum Development Services	6300	16,618,795.40	16,618,795.40	382,253.02	2.30%	
Instructional Staff Training Services	6400	5,843,535.07	5,843,535.07	55,561.86	0.95%	
Instruction Related Technology	6500	2,267,906.03	2,267,906.03	161,504.12	7.12%	
Board	7100	1,554,229.45	1,554,229.45	0.00	0.00%	
General Administration	7200	2,213,673.98	2,213,673.98	77,913.86	3.52%	
School Administration	7300	26,416,242.84	26,416,242.84	1,466,344.22	5.55%	
Facilities Acquisition and Construction	7400	12,964,956.30	12,964,956.30	242,449.64	1.87%	
Fiscal Services	7500	2,585,095.67	2,585,095.67	249,769.61	9.66%	
Food Services	7600	244,719.88	244,719.88	1,126.16	0.46%	
Central Services	7700	8,541,139.63	8,541,139.63	570,331.51	6.68%	
Pupil Transportation Services	7800	21,956,144.70	21,956,144.70	0.00	0.00%	
Operation of Plant	7900	38,226,653.71	38,226,653.71	964,485.76	2.52%	
Maintenance of Plant	8100	12,003,860.04	12,003,860.04	538,070.59	4.48%	
Administrative Tech Services	8200	5,312,447.12	5,312,447.12	247,024.03	4.65%	
Community Services	9100	5,135,438.07	5,135,438.07	104,461.95	2.03%	
Debt Service	9200	0.00	0.00	0.00		
Total Expenditures		609,405,248.94	609,405,248.94	15,078,697.52	2.47%	
Excess (Deficiency) of Revenues Over (Under) Expenditures		(54,091,783.49)	(54,091,783.49)	16,784,534.22		
OTHER FINANCING SOURCES (USES)						
Long-term Debt Proceeds, Sales of Capital Assets, & Loss Recoveries	3700	100,000.00	100,000.00	12,575.75		
Transfers In	3600	25,442,561.00	25,442,561.00	0.00		
Transfers Out	9700	0.00	0.00	0.00		
Total Other Financing Sources (Uses)		25,542,561.00	25,542,561.00	12,575.75		
Net Change in Fund Balances		(28,549,222.49)	(28,549,222.49)	16,797,109.97		
Fund Balances, Prior Year	2800	88,988,280.49	88,988,280.49	88,988,280.49		
Adjustment to Fund Balances	2891					
Fund Balances, Current Year	2700	60,439,058.00	60,439,058.00	105,785,390.46		

	Debt Service Fund						
The School District of Osceola County Revenue & Expenditures - Budget And Actual							
		Budgeted Amounts		Actual	Percentage of		
For the Fiscal Year through 07/31/2021	Number	Original	Current	Amounts	Current Budget		
REVENUE							
Federal Direct	3100	2,215,107.00	2,215,107.00	0.00	0.00%		
Federal Through State	3200	0.00	0.00	0.00			
State Sources	3300	630,850.00	630,850.00	0.00	0.00%		
Local Sources	3400	1,042,028.75	1,042,028.75	0.00	0.00%		
Total Revenues		3,887,985.75	3,887,985.75	0.00	0.00%		
EXPENDITURES							
Current:							
Instruction	5000	0.00	0.00	0.00			
Pupil Personnel Services	6100	0.00	0.00	0.00			
Instructional Media Services	6200	0.00	0.00	0.00			
Instruction and Curriculum Development Services	6300	0.00	0.00	0.00			
Instructional Staff Training Services	6400	0.00	0.00	0.00			
Instruction Related Technology	6500	0.00	0.00	0.00			
Board	7100	0.00	0.00	0.00			
General Administration	7200	0.00	0.00	0.00			
School Administration	7300	0.00	0.00	0.00			
Facilities Acquisition and Construction	7400	0.00	0.00	0.00			
Fiscal Services	7500	0.00	0.00	0.00			
Food Services	7600	0.00	0.00	0.00			
Central Services	7700	0.00	0.00	0.00			
Pupil Transportation Services	7800	0.00	0.00	0.00			
Operation of Plant	7900	0.00	0.00	0.00			
Maintenance of Plant	8100	0.00	0.00	0.00			
Administrative Tech Services	8200	0.00	0.00	0.00			
Community Services	9100	0.00	0.00	0.00			
Debt Service	9200	39,278,793.97	39,278,793.97	12,674.00	0.03%		
Total Expenditures		39,278,793.97	39,278,793.97	12,674.00	0.03%		
Excess (Deficiency) of Revenues Over (Under) Expenditures		(35,390,808.22)	(35,390,808.22)	(12,674.00)			
OTHER FINANCING SOURCES (USES)							
Long-term Debt Proceeds, Sales of Capital Assets, & Loss Recoveries	3700	0.00	0.00	0.00			
Payment to Escrow Agent	9276	0.00	0.00	0.00			
Transfers In	3600	37,670,217.68	37,670,217.68	0.00			
Transfers Out	9700	0.00	0.00	0.00			
Total Other Financing Sources (Uses)		37,670,217.68	37,670,217.68	0.00			
Net Change in Fund Balances		2,279,409.46	2,279,409.46	(12,674.00)			
Fund Balances, Prior Year	2800	26,338,428.94	26,338,428.94	26,338,428.94			
Adjustment to Fund Balances	2891						
Fund Balances, Current Year	2700	28,617,838.40	28,617,838.40	26,325,754.94			

		Capital Projects Fund					
The School District of Osceola County							
Revenue & Expenditures - Budget And Actual	Account	Budgeted	Amounts	Actual	Percentage of		
For the Fiscal Year through 07/31/2021	Number	Original	Current	Amounts	Current Budget		
REVENUE							
Federal Direct	3100	0.00	0.00	0.00			
Federal Through State	3200	0.00	0.00	0.00			
State Sources	3300	8,976,162.00	8,976,162.00	0.00	0.00%		
Local Sources	3400	168,231,752.00	168,231,752.00	440,508.14	0.26%		
Total Revenues		177,207,914.00	177,207,914.00	440,508.14	0.25%		
EXPENDITURES							
Current:							
Instruction	5000	0.00	0.00	0.00			
Pupil Personnel Services	6100	0.00	0.00	0.00			
Instructional Media Services	6200	0.00	0.00	0.00			
Instruction and Curriculum Development Services	6300	0.00	0.00	0.00			
Instructional Staff Training Services	6400	0.00	0.00	0.00			
Instruction Related Technology	6500	0.00	0.00	0.00			
Board	7100	0.00	0.00	0.00			
General Administration	7200	0.00	0.00	0.00			
School Administration	7300	0.00	0.00	0.00			
Facilities Acquisition and Construction	7400	237,819,214.43	237,819,214.43	0.00	0.00%		
Fiscal Services	7500	0.00	0.00	0.00			
Food Services	7600	0.00	0.00	0.00			
Central Services	7700	0.00	0.00	0.00			
Pupil Transportation Services	7800	0.00	0.00	0.00			
Operation of Plant	7900	0.00	0.00	0.00			
Maintenance of Plant	8100	0.00	0.00	0.00			
Administrative Tech Services	8200	0.00	0.00	0.00			
Community Services	9100	0.00	0.00	0.00			
Debt Service	9200	0.00	0.00	0.00			
Total Expenditures		237,819,214.43	237,819,214.43	0.00	0.00%		
Excess (Deficiency) of Revenues Over (Under) Expenditures		(60,611,300.43)	(60,611,300.43)	440,508.14			
OTHER FINANCING SOURCES (USES)							
Long-term Debt Proceeds, Sales of Capital Assets, & Loss Recoveries	3700	0.00	0.00	0.00			
Transfers In	3600	0.00	0.00	0.00			
Transfers Out	9700	(63,112,787.71)	(63,112,787.71)	0.00			
Total Other Financing Sources (Uses)		(63,112,787.71)	(63,112,787.71)	0.00			
Net Change in Fund Balances		(123,724,088.14)	(123,724,088.14)	440,508.14			
Fund Balances, Prior Year	2800	407,095,638.88	407,095,638.88	407,095,638.88			
Adjustment to Fund Balances	2891						
Fund Balances, Current Year	2700	283,371,550.74	283,371,550.74	407,536,147.02			

		School Nutrition Services				
The School District of Osceola County						
Revenue & Expenditures - Budget And Actual	Account	Budgeted	Amounts	Actual	Percentage of	
For the Fiscal Year through 07/31/2021	Number	Original	Current	Amounts	Current Budget	
REVENUE						
Federal Direct	3100	0.00	0.00	0.00		
Federal Through State	3200	34,426,009.00	34,426,009.00	0.00	0.00%	
State Sources	3300	453,306.00	453,306.00	0.00	0.00%	
Local Sources	3400	1,687,419.00	1,687,419.00	386.00	0.02%	
Total Revenues		36,566,734.00	36,566,734.00	386.00	0.00%	
EXPENDITURES						
Current:						
Instruction	5000	0.00	0.00	0.00		
Pupil Personnel Services	6100	0.00	0.00	0.00		
Instructional Media Services	6200	0.00	0.00	0.00		
Instruction and Curriculum Development Services	6300	0.00	0.00	0.00		
Instructional Staff Training Services	6400	0.00	0.00	0.00		
Instruction Related Technology	6500	0.00	0.00	0.00		
Board	7100	0.00	0.00	0.00		
General Administration	7200	0.00	0.00	0.00		
School Administration	7300	0.00	0.00	0.00		
Facilities Acquisition and Construction	7400	0.00	0.00	0.00		
Fiscal Services	7500	0.00	0.00	0.00		
Food Services	7600	43,641,656.60	43,641,656.60	364,944.72	0.84%	
Central Services	7700	0.00	0.00	0.00		
Pupil Transportation Services	7800	0.00	0.00	0.00		
Operation of Plant	7900	0.00	0.00	0.00		
Maintenance of Plant	8100	0.00	0.00	0.00		
Administrative Tech Services	8200	0.00	0.00	0.00		
Community Services	9100	0.00	0.00	0.00		
Debt Service	9200	0.00	0.00	0.00		
Total Expenditures		43,641,656.60	43,641,656.60	364,944.72	0.84%	
Excess (Deficiency) of Revenues Over (Under) Expenditures		(7,074,922.60)	(7,074,922.60)	(364,558.72)		
OTHER FINANCING SOURCES (USES)						
Long-term Debt Proceeds, Sales of Capital Assets, & Loss Recoveries	3700	0.00	0.00	0.00		
Transfers In	3600	0.00	0.00	0.00		
Transfers Out	9700	0.00	0.00	0.00		
Total Other Financing Sources (Uses)		0.00	0.00	0.00		
Net Change in Fund Balances		(7,074,922.60)	(7,074,922.60)	(364,558.72)		
Fund Balances, Prior Year	2800	17,598,987.60	17,598,987.60	17,598,987.60		
Adjustment to Fund Balances	2891					
Fund Balances, Current Year	2700	10,524,065.00	10,524,065.00	17,234,428.88		

		Other Federal					
The School District of Osceola County							
Revenue & Expenditures - Budget And Actual	Account	Budgeted	Amounts	Actual	Percentage of		
For the Fiscal Year through 07/31/2021	Number	Original	Current	Amounts	Current Budget		
REVENUE							
Federal Direct	3100	1,933,250.01	1,933,250.01	97,536.10	5.05%		
Federal Through State	3200	59,932,554.44	59,932,554.44	752,605.96	1.26%		
State Sources	3300	0.00	0.00	0.00			
Local Sources	3400	0.00	0.00	0.00			
Total Revenues		61,865,804.45	61,865,804.45	850,142.06	1.37%		
EXPENDITURES							
Current:							
Instruction	5000	37,976,337.18	37,976,337.18	358,065.07	0.94%		
Pupil Personnel Services	6100	3,689,593.99	3,689,593.99	75,276.30	2.04%		
Instructional Media Services	6200	168,772.42	168,772.42	0.00	0.00%		
Instruction and Curriculum Development Services	6300	10,504,023.64	10,504,023.64	191,480.33	1.82%		
Instructional Staff Training Services	6400	5,948,699.24	5,948,699.24	93,100.98	1.57%		
Instruction Related Technology	6500	117,958.13	117,958.13	6,064.08	5.14%		
Board	7100	0.00	0.00	0.00			
General Administration	7200	764,069.94	764,069.94	0.00	0.00%		
School Administration	7300	6,454.30	6,454.30	0.00	0.00%		
Facilities Acquisition and Construction	7400	0.00	0.00	0.00			
Fiscal Services	7500	0.00	0.00	0.00			
Food Services	7600	0.00	0.00	0.00			
Central Services	7700	580,060.94	580,060.94	19,969.40	3.44%		
Pupil Transportation Services	7800	641,388.58	641,388.58	0.00	0.00%		
Operation of Plant	7900	0.00	0.00	0.00			
Maintenance of Plant	8100	36,828.87	36,828.87	3,223.78	8.75%		
Administrative Tech Services	8200	31,323.10	31,323.10	2,306.12	7.36%		
Community Services	9100	1,400,294.12	1,400,294.12	100,656.00	7.19%		
Debt Service	9200	0.00	0.00	0.00			
Total Expenditures		61,865,804.45	61,865,804.45	850,142.06	1.37%		
Excess (Deficiency) of Revenues Over (Under) Expenditures		0.00	0.00	0.00			
OTHER FINANCING SOURCES (USES)							
Long-term Debt Proceeds, Sales of Capital Assets, & Loss Recoveries	3700	0.00	0.00	0.00			
Transfers In	3600	0.00	0.00	0.00			
Transfers Out	9700	0.00	0.00	0.00			
Total Other Financing Sources (Uses)		0.00	0.00	0.00			
Net Change in Fund Balances		0.00	0.00	0.00			
Fund Balances, Prior Year	2800	0.00	0.00	0.00			
Adjustment to Fund Balances	2891						
Fund Balances, Current Year	2700	0.00	0.00	0.00			

		CARES Act			
The School District of Osceola County					
Revenue & Expenditures - Budget And Actual	Account	Budgeted	Amounts	Actual	Percentage of
For the Fiscal Year through 07/31/2021	Number	Original	Current	Amounts	Current Budget
REVENUE		_			
Federal Direct	3100	0.00	0.00	0.00	
Federal Through State	3200	187,601,909.63	187,601,909.63	2,747,976.28	1.46%
State Sources	3300	0.00	0.00	0.00	
Local Sources	3400	0.00	0.00	0.00	
Total Revenues		187,601,909.63	187,601,909.63	2,747,976.28	1.46%
EXPENDITURES					
Current:					
Instruction	5000	170,434,502.20	170,434,502.20	1,799,943.03	1.06%
Pupil Personnel Services	6100	1,999,653.13	1,999,653.13	9,162.95	0.46%
Instructional Media Services	6200	1,173,908.27	1,173,908.27	0.00	0.00%
Instruction and Curriculum Development Services	6300	547,584.88	547,584.88	23,114.72	4.22%
Instructional Staff Training Services	6400	1,884,329.20	1,884,329.20	17,079.50	0.91%
Instruction Related Technology	6500	9,606,323.52	9,606,323.52	801,187.79	8.34%
Board	7100	0.00	0.00	0.00	
General Administration	7200	542,116.66	542,116.66	0.00	0.00%
School Administration	7300	0.00	0.00	0.00	
Facilities Acquisition and Construction	7400	0.95	0.95	0.00	0.00%
Fiscal Services	7500	0.00	0.00	0.00	
Food Services	7600	0.00	0.00	0.00	
Central Services	7700	845,650.21	845,650.21	11,462.72	1.36%
Pupil Transportation Services	7800	86,025.57	86,025.57	86,025.57	100.00%
Operation of Plant	7900	2,189.69	2,189.69	0.00	0.00%
Maintenance of Plant	8100	0.00	0.00	0.00	
Administrative Tech Services	8200	479,625.35	479,625.35	0.00	0.00%
Community Services	9100	0.00	0.00	0.00	
Debt Service	9200	0.00	0.00	0.00	
Total Expenditures		187,601,909.63	187,601,909.63	2,747,976.28	1.46%
Excess (Deficiency) of Revenues Over (Under) Expenditures		0.00	0.00	0.00	
OTHER FINANCING SOURCES (USES)					
Long-term Debt Proceeds, Sales of Capital Assets, & Loss Recoveries	3700	0.00	0.00	0.00	
Transfers In	3600	0.00	0.00	0.00	
Transfers Out	9700	0.00	0.00	0.00	
Total Other Financing Sources (Uses)		0.00	0.00	0.00	
Net Change in Fund Balances		0.00	0.00	0.00	
Fund Balances, Prior Year	2800	0.00	0.00	0.00	
Adjustment to Fund Balances	2891				
Fund Balances, Current Year	2700	0.00	0.00	0.00	

	Ţ	Health Insurance				
The School District of Osceola County						
Revenue & Expenditures - Budget And Actual		Budgeted Amounts		Actual	Percentage of	
For the Fiscal Year through 07/31/2021	Number	Original	Current	Amounts	Current Budget	
REVENUE						
Federal Direct	3100	0.00	0.00	0.00		
Federal Through State	3200	0.00	0.00	0.00		
State Sources	3300	0.00	0.00	0.00		
Local Sources	3400	57,550,100.00	57,550,100.00	100,407.77	0.17%	
Total Revenues		57,550,100.00	57,550,100.00	100,407.77	0.17%	
EXPENDITURES						
Current:						
Instruction	5000	0.00	0.00	0.00		
Pupil Personnel Services	6100	0.00	0.00	0.00		
Instructional Media Services	6200	0.00	0.00	0.00		
Instruction and Curriculum Development Services	6300	0.00	0.00	0.00		
Instructional Staff Training Services	6400	0.00	0.00	0.00		
Instruction Related Technology	6500	0.00	0.00	0.00		
Board	7100	0.00	0.00	0.00		
General Administration	7200	0.00	0.00	0.00		
School Administration	7300	0.00	0.00	0.00		
Facilities Acquisition and Construction	7400	110,000.00	110,000.00	0.00		
Fiscal Services	7500	0.00	0.00	0.00		
Food Services	7600	0.00	0.00	0.00		
Central Services	7700	0.00	0.00	0.00		
Pupil Transportation Services	7800	0.00	0.00	0.00		
Operation of Plant	7900	0.00	0.00	0.00		
Maintenance of Plant	8100	0.00	0.00	0.00		
Administrative Tech Services	8200	0.00	0.00	0.00		
Community Services	9100	0.00	0.00	0.00		
Debt Service	9200	0.00	0.00	0.00		
Proprietary Expenses	9900	56,850,000.00	56,850,000.00	4,810,331.28	8.46%	
Total Expenditures		56,960,000.00	56,960,000.00	4,810,331.28	8.45%	
Excess (Deficiency) of Revenues Over (Under) Expenditures		590,100.00	590,100.00	(4,709,923.51)		
OTHER FINANCING SOURCES (USES)						
Long-term Debt Proceeds, Sales of Capital Assets, & Loss Recoveries	3700	0.00	0.00	0.00		
Transfers In	3600	0.00	0.00	0.00		
Transfers Out	9700	0.00	0.00	0.00		
Total Other Financing Sources (Uses)		0.00	0.00	0.00		
Change in Net Assets		590,100.00	590,100.00	(4,709,923.51)		
Net Assets, Prior Year	2800	14,678,699.10	14,678,699.10	14,678,699.10		
Adjustment to Net Assets	2891					
Net Assets, Current Year	2700	15,268,799.10	15,268,799.10	9,968,775.59		

	Casualty Loss					
The School District of Osceola County		<u></u>				
Revenue & Expenditures - Budget And Actual	Account	Budgeted Amounts		Actual	Percentage of	
For the Fiscal Year through 07/31/2021	Number	Original	Current	Amounts	Current Budget	
REVENUE						
Federal Direct	3100	0.00	0.00	0.00		
Federal Through State	3200	0.00	0.00	0.00		
State Sources	3300	0.00	0.00	0.00		
Local Sources	3400	6,754,367.00	6,754,367.00	0.00	0.00%	
Total Revenues		6,754,367.00	6,754,367.00	0.00	0.00%	
EXPENDITURES						
Current:						
Instruction	5000	0.00	0.00	0.00		
Pupil Personnel Services	6100	0.00	0.00	0.00		
Instructional Media Services	6200	0.00	0.00	0.00		
Instruction and Curriculum Development Services	6300	0.00	0.00	0.00		
Instructional Staff Training Services	6400	0.00	0.00	0.00		
Instruction Related Technology	6500	0.00	0.00	0.00		
Board	7100	0.00	0.00	0.00		
General Administration	7200	0.00	0.00	0.00		
School Administration	7300	0.00	0.00	0.00		
Facilities Acquisition and Construction	7400	0.00	0.00	0.00		
Fiscal Services	7500	0.00	0.00	0.00		
Food Services	7600	0.00	0.00	0.00		
Central Services	7700	0.00	0.00	0.00		
Pupil Transportation Services	7800	0.00	0.00	0.00		
Operation of Plant	7900	0.00	0.00	0.00		
Maintenance of Plant	8100	0.00	0.00	0.00		
Administrative Tech Services	8200	0.00	0.00	0.00		
Community Services	9100	0.00	0.00	0.00		
Debt Service	9200	0.00	0.00	0.00		
Proprietary Expenses	9900	5,754,367.00	5,754,367.00	1,101,063.71	19.13%	
Total Expenditures		5,754,367.00	5,754,367.00	1,101,063.71	19.13%	
Excess (Deficiency) of Revenues Over (Under) Expenditures		1,000,000.00	1,000,000.00	(1,101,063.71)		
OTHER FINANCING SOURCES (USES)						
Long-term Debt Proceeds, Sales of Capital Assets, & Loss Recoveries	3700	0.00	0.00	0.00		
Transfers In	3600	0.00	0.00	0.00		
Transfers Out	9700	0.00	0.00	0.00		
Total Other Financing Sources (Uses)		0.00	0.00	0.00		
Change in Net Assets		1,000,000.00	1,000,000.00	(1,101,063.71)		
Net Assets, Prior Year	2800	2,108,600.36	2,108,600.36	2,108,600.36		
Adjustment to Net Assets	2891					
Net Assets, Current Year	2700	3,108,600.36	3,108,600.36	1,007,536.65		

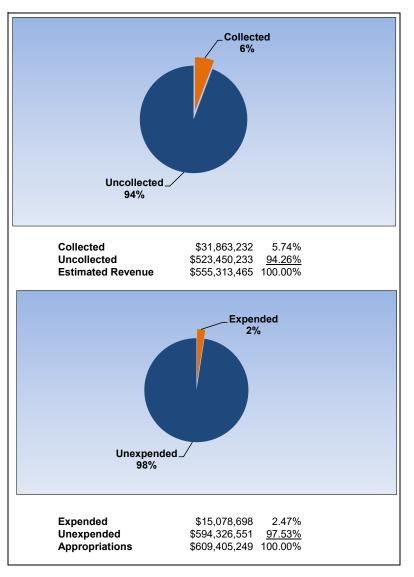
Investment Summary July 2021

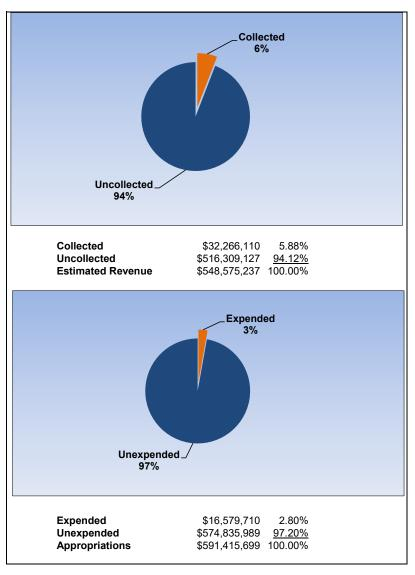
	Amoun	Interest Rate	
Cash Equivalents:			
State Board of Administration (SBA) Florida Prime	\$ 78,010,854		0.19%
Florida PALM	\$ 71,934,707		0.05%
Money Market	\$ 511,857		0.87%
Total Cash Equivalents		\$ 150,457,418	
Investments:			
Sinking Fund (QSCB)	\$ 25,299,080		1.91%
Investment - Surplus	\$ 153,234,198		0.87%
Investment-FIT	\$ 105,804,349		0.42%
SBE Debt Service (CO&DS) Fund	\$ 41,098		1.01%
Total Investments		\$ 319,696,516	
Total/Average - Cash Equivalents and Investments		\$ 470,153,934	0.52%

332063.22

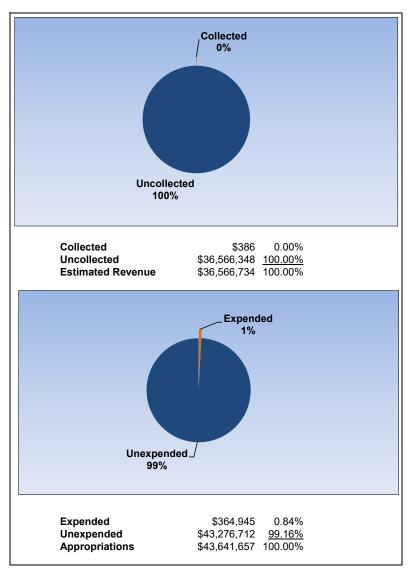


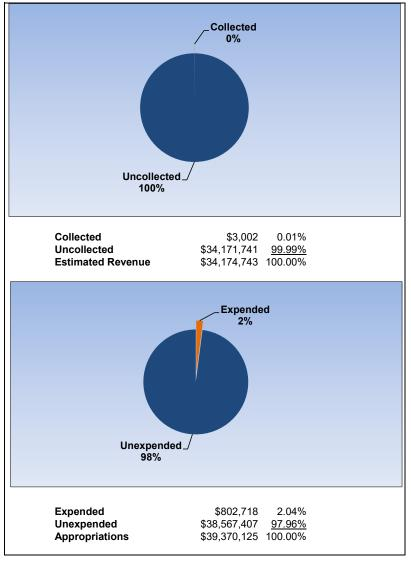
General Fund



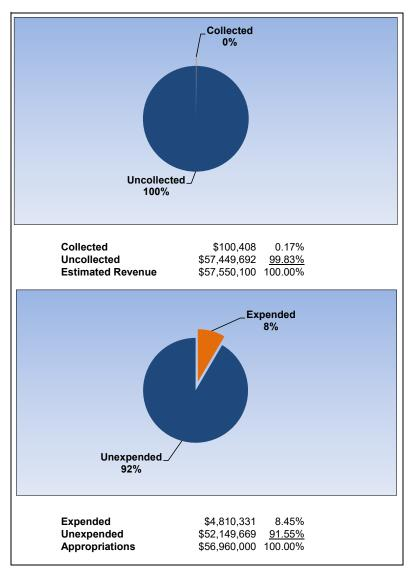


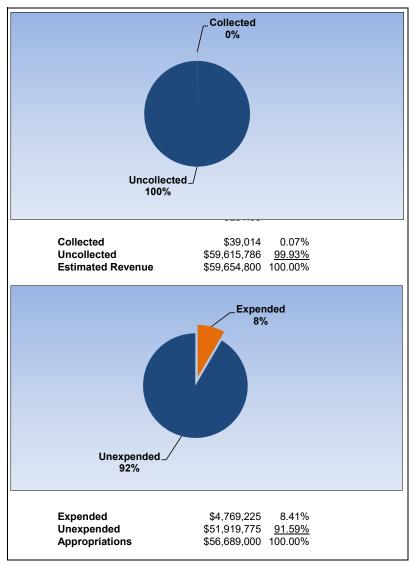
School Nutrition Services





Health Insurance Fund





Property Casualty Loss Fund

